

# 18Gbps HDMI over HDBaseT Extender with Bi-directional IR (150M)

Model: E150CG



**User Manual** 

**VER 1.0** 

## <i>infobit

# Thank you for purchasing this product

For optimum performance and safety, please read these instructions carefully before connecting, operating or adjusting this product. Please keep this manual for future reference.

## Surge protection device recommended

This product contains sensitive electrical components that may be damaged by electrical spikes, surges, electric shock, lighting strikes, etc. Use of surge protection systems is highly recommended in order to protect and extend the life of your equipment.

## **Table of Contents**

1. Introduction	1
2. Features	1
3. Package Contents	2
4. Specifications	2
5. Operation Controls and Functions	
5.1 Transmitter Panel	4
5.2 Receiver Panel	5
5.3 IR Pin Definition.	6
6. Application Example	8

## ⟨i⟩infobit

## 1. Introduction

This 18Gbps HDMI Extender can extend high definition video / audio signal, RS-232, bi-directional IR, and the distance is up to 492ft / 150 meters between transmitter and receiver via a single CAT cable. It supports resolution up to 4K2K@60Hz 4:4:4, 18Gbps and HDCP 2.2. One HDMI loop port is available for output. It also supports de-embeded audio for L/R audio output and PoC function. In addition, the extender is equipped with two-way IR pass-through which allows for source and display control.

This HDMI extender includes two units: transmitter unit and receiver unit. The transmitter unit is responsible for capturing HDMI input signal and carrying the signal via one cost effective Cat5e/6 cable, and transmitting / emitting IR control signals. The receiver unit is responsible for receiving the HDMI signal and transmitting / emitting IR control signal.

The extender offers the most convenient solution for HDMI extension via a single Cat5e/6 with long distance capability, and is the perfect solution for any application.

#### 2. Features

- ☆ HDCP 2.2 / HDCP 1.4 and DVI 1.0 compliant
- ☆ Support 18Gbps video bandwidth
- ☆ The maximum extended transmission distance via a single Cat5e/6 cable: 394ft / 120 meters for 4K2K signal; 492ft / 150 meters for 1080P signal
- ☆ De-embeded audio to analog stereo output on receiver
- ☆ With bi-directional IR, RS-232 and CEC pass-through
- ☆ HDR, HDR10+, Dolby Vision and HLG function supported
- ☆ Support PoC (Power over Cable) function
- ☆ Compact design for easy and flexible installation



# 3. Package Contents

Qty	Item
1	18Gbps HDMI over HDBaseT Extender (Transmitter)
1	18Gbps HDMI over HDBaseT Extender (Receiver)
1	IR Blaster cable (1.5 meters)
1	20~60KHz IR Receiver cable (1.5 meters)
4	Mounting Ear
2	3-pin Phoenix connector
1	24V/1A Locking Power adapter
1	User Manual

# 4. Specifications

Technical		
HDCP Compliance	HDCP 2.2 / HDCP 1.4	
Video Bandwidth	18Gbps	
Video Resolution	4K2K 50/60Hz 4:4:4 4K2K 50/60Hz 4:2:2 4K2K 50/60Hz 4:2:0 4K2K 30Hz 4:4:4 1080p, 1080i, 720p, 720i, 480p, 480i All HDMI 3D TV formats All PC resolutions including 1920 x 1200	
Color Space	RGB / YCbCr 4:4:4, YCbCr 4:2:2, YCbCr 4:2:0	
Color Depth	8/10/12-bit (1080P60Hz, 4K30Hz, 4K60Hz YCbCr 4:2:2/4:2:0) 8-bit (4K60Hz 4:4:4)	
HDMI Audio Formats	LPCM 2.0/2.1/5.1/6.1/7.1, Dolby Digital, Dolby TrueHD, Dolby Digital Plus(DD+), DTS-ES, DTS HD Master, DTS HD-HRA, DTS-X	
L/R Audio Formats	PCM 2.0	
ESD Protection	Human body model — ±8kV (Air-gap discharge) & ±4kV (Contact discharge)	

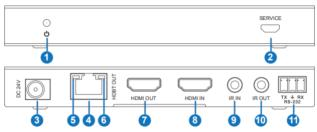


1x IR OUT [3.5mm Stereo Mini-jack] 1x RS-232 [Phoenix jack] 1x RS-232 [Phoenix jack] 1x SERVICE [Mini-USB, Update port]  Inputs: 1x HDBT IN [RJ45, 8-pin female] Outputs: 1x HDMI Type A [19-pin female] 1x AUDIO OUT [3.5mm Stereo Mini-jack] 1x IR OUT [3.5mm Stereo Mini-jack] 1x IR OUT [3.5mm Stereo Mini-jack] 1x RS-232 [Phoenix jack] 1x RS-232 [Phoenix jack] 1x SERVICE [Mini-USB, Update port]  Mechanical  Housing Metal Enclosure Color Black Dimensions Transmitter / Receiver: 140mm [W] x 65mm [D] x 18mm [H]  Weight Transmitter: 160g, Receiver: 155g  Power Supply Output: DC 24V/1A (Locking connector)  Power Consumption 9.36 W  Operating Temperature 32 - 104°F / 0 - 40°C  Storage Temperature -4 - 140°F / -20 - 60°C  Relative Humidity 20 - 90% RH (no condensation)  Resolution / Distance 4K2K 394ft / 120M 1080P 492ft / 150M  Resolution / Cable Length Feet / Meters Feet / Meters  HDMI IN / OUT 16ft / 5M 32ft / 10M 50ft / 15M	Connection			
Outputs: 1x HDMI Type A [19-pin female]	Transmitter	Outputs: 1x HDI 1x HDI Control: 1x IR IN 1x IR ( 1x RS-	MI Type A [19-pin BT OUT [RJ45, 8 I [3.5mm Stereo I OUT [3.5mm Stere 232 [Phoenix jack	female] -pin female] Mini-jack] eo Mini-jack] k]
Metal Enclosure	Receiver	Outputs: 1x HDMI Type A [19-pin female] 1x AUDIO OUT [3.5mm Stereo Mini-jack] Control: 1x IR IN [3.5mm Stereo Mini-jack] 1x IR OUT [3.5mm Stereo Mini-jack] 1x RS-232 [Phoenix jack]		
Color	Mechanical			
Transmitter / Receiver: 140mm [W] x 65mm [D] x 18mm [H]	Housing	Metal Enclosure		
Dimensions	Color	Black		
Input: AC 100 - 240V 50/60Hz	Dimensions	Transmitter, Treserver.		
Output: DC 24V/1A (Locking connector)  Power Consumption 9.36 W  Operating Temperature 32 - 104°F / 0 - 40°C  Storage Temperature -4 - 140°F / -20 - 60°C  Relative Humidity 20 - 90% RH (no condensation)  Resolution / Distance  4K2K 394ft / 120M  1080P 492ft / 150M  Resolution / Cable Length Feet / Meters HDMI IN / OUT 16ft / 5M 32ft / 10M 50ft / 15M	Weight	Transmitter: 160g, Receiver: 155g		
Operating   32 - 104°F / 0 - 40°C	Power Supply	·		
Section   Sect	Power Consumption	9.36 W		
Relative Humidity 20 - 90% RH (no condensation)  Resolution / Distance  4K2K 394ft / 120M  1080P 492ft / 150M  Resolution / 4K60 - 4K30 - 1080P60 - Feet / Meters  HDMI IN / OUT 16ft / 5M 32ft / 10M 50ft / 15M	Operating Temperature	32 - 104°F / 0 - 40°C		
Resolution / Distance   4K2K   394ft / 120M   1080P   492ft / 150M   Resolution / 4K60 - 4K30 - 1080P60 - Cable Length   Feet / Meters   Feet / Meters   Feet / Meters   HDMI IN / OUT   16ft / 5M   32ft / 10M   50ft / 15M   100	Storage Temperature	-4 - 140°F / -20 - 60°C		
AK2K   394ft / 120M     1080P   492ft / 150M	Relative Humidity	20 - 90% RH (no condensation)		
1080P	Resolution / Distance	Resolution / Distance		
Resolution / Cable Length         4K60 - Feet / Meters         4K30 - Feet / Meters         1080P60 - Feet / Meters           HDMI IN / OUT         16ft / 5M         32ft / 10M         50ft / 15M	4K2K	394ft / 120M		
Cable Length         Feet / Meters         Feet / Meters         Feet / Meters           HDMI IN / OUT         16ft / 5M         32ft / 10M         50ft / 15M	1080P	492ft / 150M		
	Resolution / Cable Length			
The use of "Premium High Speed HDMI" cable is highly recommended.	HDMI IN / OUT	16ft / 5M 32ft / 10M 50ft / 15M		
	The use of "Premium	The use of "Premium High Speed HDMI" cable is highly recommended.		



# 5. Operation Controls and Functions

### 5.1 Transmitter Panel

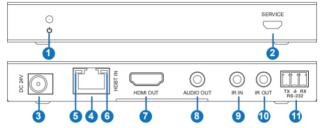


No.	Name	Function Description	
1	Power LED	Red LED indicates that the transmitter is powered on.	
2	SERVICE port	Firmware update port.	
3	DC 24V	DC 24V/1A power supply input port.  Note that the extender supports PoC function, it means that either transmitter or receiver is powered on by 24V/1A power adapter, the other one doesn't need power supply.	
4	HDBT OUT	RJ45 connector for connecting the HDBT IN port of receiver with a CAT 5e/6 cable.	
5	Connection Signal Indicator lamp	<ul> <li>Illuminating: Transmitter and Receiver are in good connection status.</li> <li>Flashing: Transmitter and Receiver are in poor connection status.</li> <li>Dark: Transmitter and Receiver are not connected.</li> </ul>	
6	Data Signal Indicator lamp	Illuminating: HDMI signal with HDCP.     Flashing: HDMI signal without HDCP.     Dark: No HDMI signal.	
7	HDMI OUT	HDMI loop output for display.	
8	HDMI IN	HDMI source input.	
9	IR IN	IR input port for receiving the signal of IR remote.	
10	IR OUT	IR output port for control of source device. This IR output signal is from the IR IN port of receiver.	



11	RS-232	3-pin Phoenix connector for RS-232 command transmission. The RS-232 command will pass-through from transmitter to receiver or from receiver to transmitter.
----	--------	---

#### 5.2 Receiver Panel



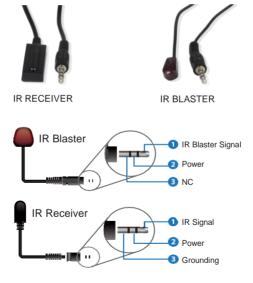
No.	Name	Function Description	
1	Power LED	Red LED indicates that the receiver is powered on.	
2	SERVICE port	Firmware update port.	
3	DC 24V	DC 24V/1A power supply input port.  Note that the extender supports PoC function, it means that either transmitter or receiver is powered on by 24V/1A power adapter, the other one doesn't need power supply.	
4	HDBT OUT	RJ45 connector for connecting the HDBT OUT port of transmitter with a CAT 5e/6 cable.	
5	Connection Signal Indicator lamp	Illuminating: Transmitter and Receiver are in good connection status.     Flashing: Transmitter and Receiver are in poor connection status.     Dark: Transmitter and Receiver are not connected.	
6	Data Signal Indicator	Illuminating: HDMI signal with HDCP.     Flashing: HDMI signal without HDCP.     Dark: No HDMI signal.	
7	HDMI OUT	HDMI output for display.	
8	AUDIO OUT	3.5mm stereo connector for analog audio output.	



9	IR IN	IR input port for receiving the signal of IR remote.
10	IR OUT	IR output port for control of display device. This IR output signal is from the IR IN port of transmitter.
11	RS-232	3-pin Phoenix connector for RS-232 command transmission. The RS-232 command will pass-through from transmitter to receiver or from receiver to transmitter.

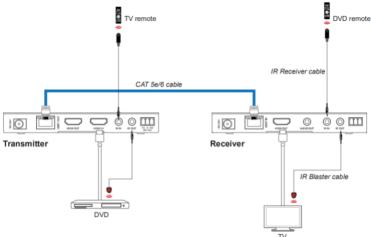
#### 5.3 IR Pin Definition

IR Receiver and Blaster pin's definition is as below:





The following is IR system diagram about IR cable use method.



Note:when the angle between the IR receiver and the remote control is  $\pm$  45  $^{\circ}$  , the transmission distance is 0-5 meters; when the angle between the IR receiver and the remote control is  $\pm$  90  $^{\circ}$  , the transmission distance is 0-8 meters.

# 6. Application Example

